

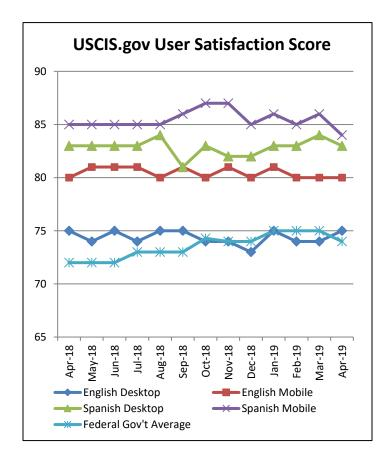
Online Communications Insights and Statistics

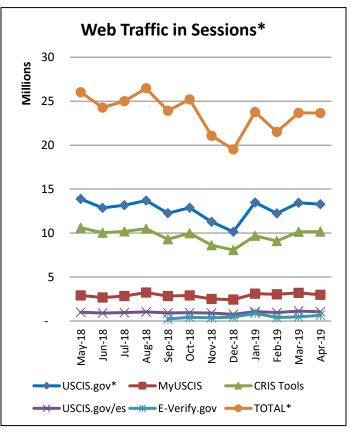
April 2019

Total Web Traffic ALL PROPERTIES: 23,650,000 Sessions (or no change from past month)				
Facebook	Twitter	YouTube	Instagram	LinkedIn
560,385 total page	164,650 followers	11,900,000 total views – now	28,000 followers	6,200
likes lifetime (+3,385	(+3,150 past month)	counting both active and inactive	(+1,600 followers)	followers
past month)		videos (+900,000 past month)		(+500)

Highlights:

- **Web traffic remains steady versus March:** Web traffic remained constant versus the past month.
- **Desktop users now less than half of overall users on USCIS.gov:** The percentage of desktop users on our English website (uscis.gov) has gone below the 50% mark for the first time since we began measuring it. It now stands at just under 49% with mobile users making up 47% with the trend being that mobile will overtake desktop within the next year.



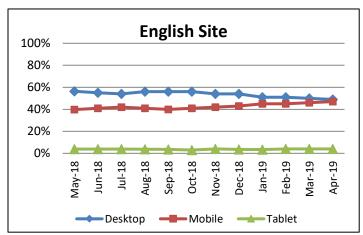


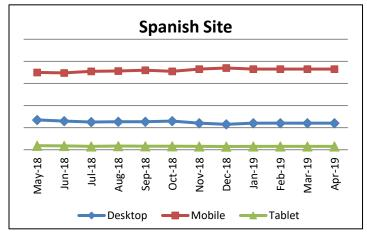
Web Traffic in Sessions*: The total sessions and users shown at the top of the "Web Traffic in Sessions" graph for all USCIS properties represents how many sessions there were to either the USCIS.gov website, E-Verify.gov (tracking for E-Verify.gov began in Sept. 2018), myUSCIS (authenticated and unauthenticated sessions



counted separately) and CRIS Tools. Note that the separate sites are not simply added together to reach a correct "TOTAL" traffic number because there is overlap. For example, in a single session, some people visit two or even all three of the domains. Additionally, on the Spanish USCIS.gov website, every session is considered a session on USCIS.gov because Spanish sessions are delineated by the /es, but they are still in the same domain as USCIS.gov.

USCIS.gov Website Visitors: Percentages using desktop, mobile and tablets over time





Largest Traffic Change: Web Pages (Top 100)			Largest Change: Search (Top 100)		
Rank (Last Month)	Pages	Page views (Change)	Rank (Last Month)	Terms	Number of Queries (Change)
26 (6)	myUSCIS - Your Field Office Dates	393,000 (-376,000)	99 (5)	daca renewal 2019	9,095 (-6,713)
5 (4)	myUSCIS - Schedule an Appointment	746,000 (-266,000)	6 (1777) 1	daca renewal 2019 forms	6,105 (+5,987)
13 (7)	myUSCIS – Find a Domestic Field Office	469,000 (-250,000)	32 (14)	tps	7,163 (+2,469)
9 (41)	Home	501,000 (+199,000)	18 (72)	check status of my case	5,546 (+2,148)
3 (3)	Forms USCIS	1,340,000 (-135,000)	3 (3)	daca	7,201 (-1,682)

Facebook	Twitter	YouTube	Instagram
Most People Reached	Most Impressions	Most Viewed	Most Liked/Viewed
Post on Naturalization requirements Posted April 19	We've partnered with @ICEgov, @FTC and @TheJusticeDept to combat	Promo – Civics Practice Test for the	Post on new citizen named Ali who is an engineer originally from Iraq and became a citizen at Mount Vernon.



1

2

3

4

5

43,700 reached	fraud and bring you the latest	<u>Naturalization</u>	Posted April 5
480 likes/reactions	tips to #AvoidScams.	<u>Test</u>	643 likes
85 shares	Posted April 8	+29,000 views	
	77,460 impressions	(287,000 views,	
		published	
		October 2016)	

E-Mail Outreach: Total Number of Subscribers: 1,373,524 (+43,604)/Total Number of Subscriptions 4,365,774 (+70,768)Average Number of Subscriptions per Subscriber: 3.2 Lists Most Subscriptions Lists Most Bulletins Sent **Most Popular Lists** Gained (non-automated) News Releases (325,370) USCIS on Twitter (26) H-1B Cap Season **Forms Updates** News Release (+4,265) **USCIS Intergovernmental Affairs** (226,517)Updates (9) Updates from the Public Engagement H-1B Cap Season Alerts (+3,169) (212,735)Division (9) Federal Register Forms Update (+2,977) Alerts (7) **Announcements** (209,004)Alerts (156,199) Immigration Policy and Forms Register Announcements (5) Procedural Memoranda



(+2,843)