

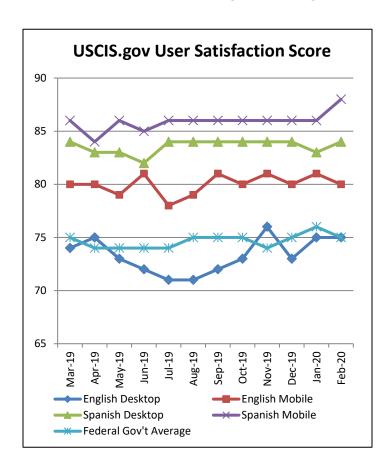
Online Communications Insights and Statistics

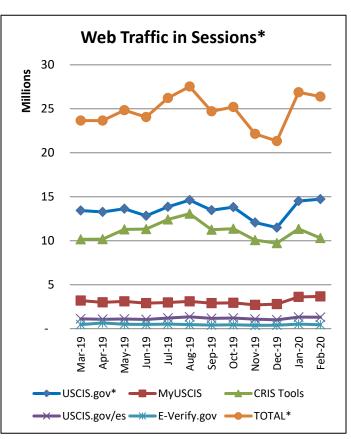
February 2020

	Total Web Traffic – ALL PROPERTIES: 26,397,000 Sessions (-1.8% from past month)						
Ī	Facebook	Twitter	YouTube	Instagram	LinkedIn		
	598,230 followers	191,800 followers	20,331,970 total views – now	46,780 followers	12,200		
	(now tracking		counting both active and inactive	(+1,450 followers)	followers		
	followers, +2,530		videos (+1,049,670 past month)				
	over past month)						

Highlights:

• YouTube Registers over 1 Million Views in February: The USCIS YouTube channel registered over 1 million views in a single month, with nearly 74,000 views on leap year day February 29 putting the channel over the million mark. A major driver was a new video on the H-1B registrant registration process.

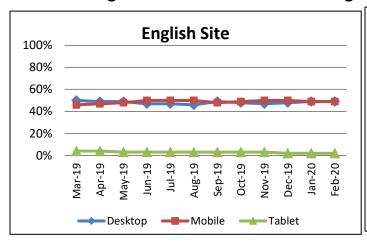


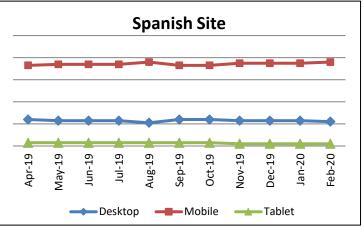


Web Traffic in Sessions*: The total sessions and users shown at the top of the "Web Traffic in Sessions" graph for all USCIS properties represents how many sessions there were to either the USCIS.gov website, E-Verify.gov (tracking for E-Verify.gov began in Sept. 2018), myUSCIS (authenticated and unauthenticated sessions counted separately) and CRIS Tools. Note that the separate sites are not simply added together to reach a correct "TOTAL" traffic number because there is overlap. For example, in a single session, some people visit two or even all three of the domains. Additionally, on the Spanish USCIS.gov website, every session is considered a session on USCIS.gov because Spanish sessions are delineated by the /es, but they are still in the same domain as USCIS.gov.



USCIS.gov Website Visitors: Percentages using desktop, mobile and tablets over time





Largest Traffic	Change: Web Pages (Top 100)	Largest Change: Search (Top 100)		
Rank (Last Month)	Pages	Page views (Change)	Rank (Last Month)	Terms	Number of Queries (Change)
3 (3)	USCIS myUSCIS Home Page	1,969,000 (+462,499)	25 (465) 1	i-944	3,673 (+3,348)
55 (55)	Renew a Green Card USCIS	0 (-165,260)	3 (4)	i-864	10,064 (+2,735)
6 (6)	I-9, Employment Eligibility Verification USCIS	928,000 (+412,119)	2 (3)	i-485	10,406 (+2,539)
1 (1)	Homepage USCIS	4,941,000 (+392,362)	41 (14)	tps el salvador extension 2021	2,570 (-2,489)
4 (3)	Forms USCIS	1,381,000 (+299,265)	30 (96) 1	public charge	3,263 (+1,936)

Facebook	Twitter	YouTube	Instagram
Most People Reached	Most Impressions	Most Viewed	Most Liked/Viewed
Post with video on Public	Post with Video on Public	H-1B Electronic	Post on
Charge	Charge	Registration Process:	naturalization on
Posted February 24	Posted February 24	<u>Registrants</u>	Valentines Day
100,000 reached	83,000 impressions	+70,430 views	Posted February
475 likes/reactions		70,430 views total	<u>14</u>
390 shares		(Posted February 21,	1,208 likes
		2020)	



E-Mail Outreach:

Total Number of Subscribers: 1,757,090 (+86,343)/Total Number of Subscriptions 5,053,853 (+162,604)

Average Number of Subscriptions per Subscriber: 2.9

	- 1 6 - 1 - 1 - 1 - 1 - 1 - 1 - 1 - 1 - 1 -				
	Most Popular Lists	Lists Most Subscriptions Gained	Lists Most Bulletins Sent (non-automated)		
1	News Releases (332,418)	News Releases (+23,293)	USCIS on Twitter (20)		
2	Forms Updates (234,833)	Alerts (+22,538)	USCIS Intergovernmental Affairs Updates (11)		
3	Federal Register Announcements (213,238)	Forms Updates (+22,469)	Updates from the Public Engagement Division (11)		
4	H-1B Cap Season (202,940)	Immigration Policy (+22,428)	Alerts (10)		
5	Alerts (177,069)	Citizenship (+22,009)	Forms Updates (4)		

