

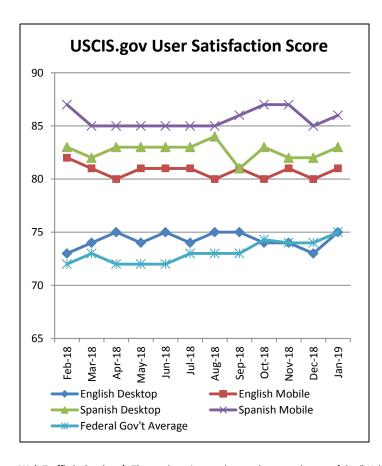
## **Online Communications Insights and Statistics**

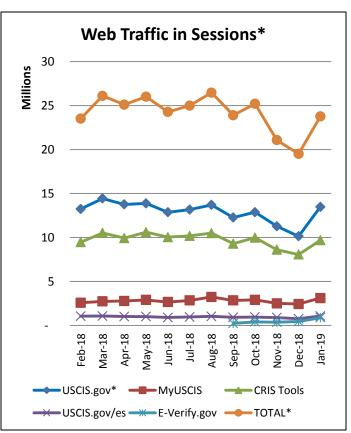
January 2019

Total Web Traffic – ALL PROPERTIES: 23,760,100 Sessions ( or +21.8% from past month)				
Facebook Twitter		YouTube	Instagram Linked	
552,200 total page	156,400 followers	3,547,700 total views - counting	23,600 followers	5,000
likes lifetime (+3,700	(+5,600 past month)	only active videos (+132,700 past	(+2,500 followers)	followers
past month)		month)		(+355)

### **Highlights:**

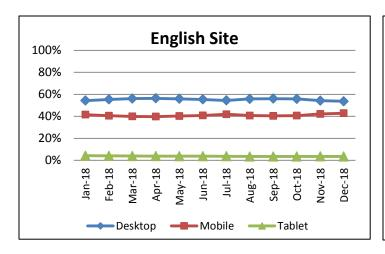
- **Post-Holidays Traffic Increase**: Web traffic exhibited a normal seasonal jump in January following the usual dip during the holidays. This is a typical annual pattern.
- **Social Media Milestones:** Our Facebook page surpassed 550,000 page likes, our Twitter surpassed 150,000 followers and our LinkedIn reached 5,000 followers after being newly launched in 2018.

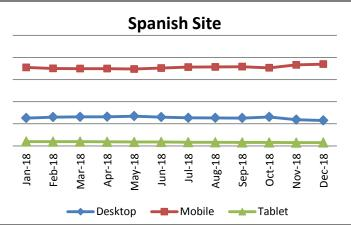




Web Traffic in Sessions\*: The total sessions and users shown at the top of the "Web Traffic in Sessions" graph for all USCIS properties represents how many sessions there were to either the USCIS.gov website, E-Verify.gov (tracking for E-Verify.gov began in Sept. 2018), myUSCIS (authenticated and unauthenticated sessions counted separately) and CRIS Tools. Note that the separate sites are not simply added together to reach a correct "TOTAL" traffic number because there is overlap. For example, in a single session, some people visit two or even all three of the domains. Additionally, on the Spanish USCIS.gov website, every session is considered a session on USCIS.gov because Spanish sessions are delineated by the /es, but they are still in the same domain as USCIS.gov.







## USCIS.gov Website Visitors: Percentages using desktop, mobile and tablets over time

Largest Traffic	rgest Traffic Change: Web Pages (Top 100)			Largest Change: Search (Top 100)		
Rank (Last Month)	Pages	Page views (Change)	Rank (Last Month)	Terms	Number of Queries (Change)	
1 (1)	Homepage	5,181,000 (+885,000)	5 (8)	DACA Renewal 2019	9,527 (+4,280)	
42 (45) 👚	What's New	612,000 (+425,000)	3 (5)	DACA	10,610 (+3,899)	
4 (3)	USCIS Account – Home Page (MyUSCIS)	1,638,000 (+330,000)	41 (18)	Poverty Guidelines 2018	504 (-2,763)	
5 (4)	Forms	1,356,000 (+310,000)	4 (3)	I-765	9,415 (+2,487)	
35 (35)	Employment Eligibility Verification	481,000 (+173,000)	9 (13)	I-90	6,537 (+2,410)	

Facebook	Twitter	YouTube	Instagram
Most People Reached	Most Impressions	Most Viewed	Most Liked/Viewed
Post on Civic Test	Civics test question 20: Who	Promo – Civics	Yasser
Answer Updates.	is one of your state's U.S.	Practice Test for	Country of Birth: Nicaragua
Posted January 4	Senators now?	<u>the</u>	Occupation: Forklift Driver
78,900 reached	Posted January 11	<u>Naturalization</u>	Length of time in the U.S.: 12
660 likes/reactions	46,170 impressions	<u>Test</u>	years
256 shares		+29,000 views	Posted January 22



(146,700 views,	833 likes
published	
October 2016)	

#### E-Mail Outreach:

# Total Number of Subscribers: 1,249,772 (+52,191)/Total Number of Subscriptions 4,193,377 (+1,050,755)

Average Number of Subscriptions per Subscriber: 3.4

	Average Number of Subscriptions per Subscriber. 5.4			
	Most Popular Lists	Lists Most Subscriptions Gained	Lists Most Bulletins Sent (non-automated)	
1	News Releases (317,580)	Immigration Policy and Procedural Memoranda (+13,271)	USCIS on Twitter (25)	
2	Forms Updates (222,097)	News Release (+12,180)	USCIS Intergovernmental Affairs Updates (7)	
3	H-1B Cap Season (207,370)	Alerts (+10,923)	Updates from the Public Engagement Division (7)	
4	Federal Register Announcements (205,996)	Forms Update (+10,437)	News Releases (4)	
5	Executive Actions on Immigration (151,880)	Citizenship (+10,369)	System Outages (4)	

