Eligible to Naturalize Fact Sheet



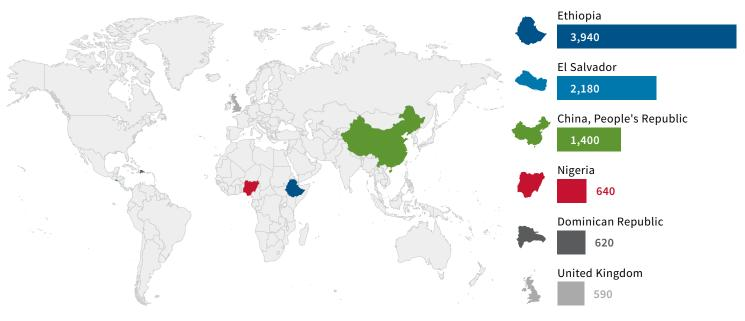
Washington, D.C. 23,400 Eligible to Naturalize

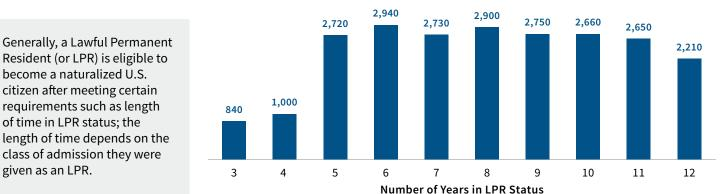
Data Source: Office of Immigration Statistics

This fact sheet provides information on select characteristics of people with Lawful Permanent Residence (LPR) status, also known as Green Card holders. Generally, an LPR is eligible to become a naturalized U.S. citizen after meeting certain requirements. Providing more information on the eligible to naturalize population is in keeping with the Executive Order on Restoring Faith in Our Legal Immigration Systems and Strengthening Integration and Inclusion Efforts for New Americans (E.O. 14012).

Throughout our history, the United States has welcomed immigrants from all over the world who have helped shape and define our country. Granting citizenship to eligible lawful permanent residents is vital to our nation's security, economic prosperity, and a future built on the principles of the U.S. Constitution. Some of the benefits to becoming a U.S. citizen include the right to vote, traveling with a U.S. passport, bringing family members to the U.S., applying for federal jobs, and becoming an elected official.

Top Countries of Birth

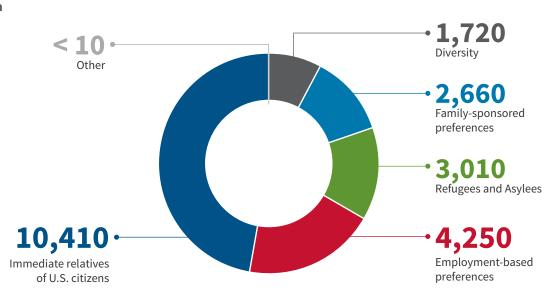




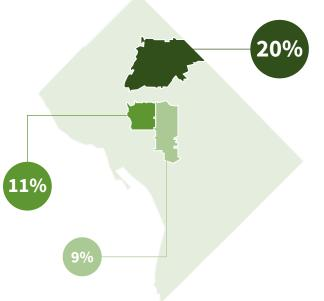
Number of Years in LPR Status

LPRs by Category of Admission

After meeting certain eligibility requirements, a person can gain LPR status through employment, family relationships, the diversity visa program, or as a refugee or asylee, among other ways.

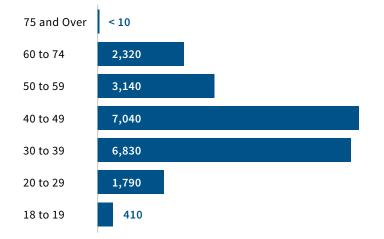


Concentration of Eligible to Naturalize in the Region





Eligible to Naturalize by Age



40%	of the eligible to naturalize population resides in three zip codes.							
20011: 4,800	20009: 2	2,610	20001: 2,090					
20010: 2,000	20020: 330	20033: <10	20091: <10					
20002: 1,300	20032: 240	20035: < 10	20211: < 10					
20012: 1,160	20056: 50	20038: < 10	20216: < 10					
20008: 1,120	20013: 30	20039: < 10	20241: <10					
20016: 1,010	20040: 20	20041: < 10	20307: <10					
20007: 910	20064: 20	20043: < 10	20310: < 10					
20005: 820	20052: 10	20045: < 10	20395: <10					
20036: 650	20026: 10	20055: < 10	20398: <10					
20017: 540	20521: 10	20057: <10	20433: <10					
20037: 490	20004: < 10	20070: < 10	20520: <10					
20003: 480	20006: < 10	20074: < 10	20524: <10					
20019: 460	20014: < 10	20076: <10	20529: <10					
20024: 430	20023: <10	20077: <10	20566: <10					
20015: 410	20027: <10	20082: < 10	20599: <10					
20018: 390	20029: <10	20090: < 10						

Eligible to Naturalize by Gender

53%	Å	Ť	Ť	Ť	Ť	Ť	Ť	Ť	Ť	Ť
of persons eligible were	Å	Ť	Ť	Ť	Ť	Ť	Ť	Ť	Ť	Ť
Female	Å	Ť	Ť	Ť	Ť	Ť	Ť	Ť	Ť	Ť
47% of persons	Ť	Ť	Ť	Ť	Ť	Ť	Ť	Ť	Ť	Ť
eligible were Male	ŕ	Ť	Ť	Ť	Ť	Ť	Ť	Ť	ſ	Ť